## Installation

## Shower Guide gutter capacity 35 ltr p / min

## 5



## **Tools Need**




М



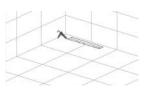
1. Start installing



4. Install the water pipes



7. Install waterproof cloth



10.Fill silicone between floor drain and ceramic



AGRA

D

2. Laying the ground to tilt 1-2  $^{\circ}$ 



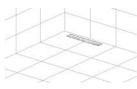
5. Fill and keep the ground to tilt 1-2  $^\circ$ 



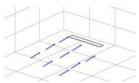
3. Put the shower drain in place and use spirit-level to ensure the horizontal surface around it.



6. Brush the first waterproof coating







12. Complete the installation



8. Brush the second waterproof 9. coating in large area



11.Install the anti-odor part and cover the filter net